


# Progress Review of Iran Nanotechnology Plan





Title: Progress Review of Iran Nanotechnology Plan

**Publisher:** Iran Nanotechnology Innovation Council (INIC)

**TELL:** (+9821) 63100

**EMAIL:** policy@nano.ir

**FAX:** (+9821) 63106310

WEBSITE: http://en.nano.ir

**Suggested Citation:** Iran Nanotechnology Innovation Council (INIC). 2022. Progress Review of Iran Nanotechnology Plan. Tehran. INIC Press

**About the cover:** Porch of Goharshad Mosque, Mashad, Iran (1415 A.D.)

**Copyright** ©. Iran Nanotechnology Innovation Council. All rights reserved.








Initially, an expert Committee began formulating policies for nanotechnology development in Iran in 2001. The establishment of the Iran Nanotechnology Innovation Council (INIC) in 2003 was a key milestone in the country's strategic development of nanotechnology. The government approved the first development plan prepared by the council in 2005. By the end of the first plan, Iran had witnessed progress in developing the needed infrastructures. With the commencement of the second nanotechnology development plan in 2017, focusing on expanding the technology applications, the country started benefiting from economic and social outputs of nanotechnology applications.

Iran's Nanotechnology development plan entails structured programs for all rings of the value chain from science and technology development towards commercialization.

The programs and activities of the plan focused on the following aspects:

- > Nanotechnology Human Resources
- > Nanotechnology Research
- > Nanotechnology Infrastructure and Technology development
- > Nanotechnology Industrialization
- Nanotechnology Commercialisation





**Future Strategy** 

Nanotechnology in Iran 2025

INIC has been publishing the performance report of the plan annually since its initiation. In the following, progress review of Iran nanotechnology plan is presented in separate categories.

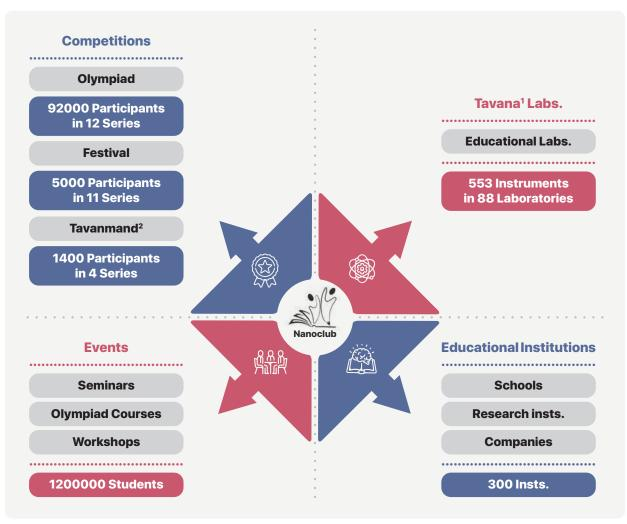






## **High School Students Education**

Iran's activities in promoting nanotechnology among high school students were initiated in 2001, aiming to identify and nurture talented pupils. Since 2008, with the establishment of *Nanoclub*, these activities have continued under the institution's guidance. To date, more than 1.2 million high school students have been familiarized with nanotechnology principles and applications through a variety of programs, including competitions, workshops, festivals, and Olympiads. Through these programs, talented pupils are selected to play a role in the nano ecosystem. During this period, NanoClub's virtual platform has proved extremely popular, focusing on introducing nanotechnology in simple language. A nanotechnology laboratory network has also been established, equipped with instruments built by Iranian companies, to heighten high school students' engagement and to persuade them towards practical and hands-on experience in nanotechnologies.



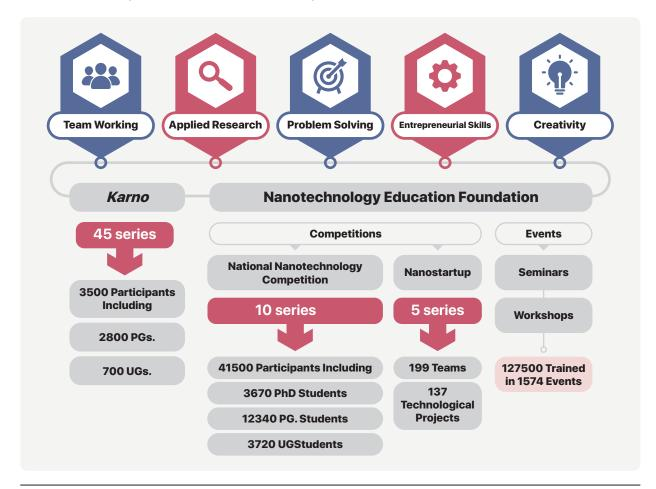
- 1. Tavana is a Persian word that means powerful.
- 2. *Tavanmand* is a Persian word that means capable.





#### **University Students Empowerment**

University Students are important human resources in nanotechnology and play an essential role in developing this technology. Improving students' skills and abilities has been considered one of the key policies of INIC, resulting in various programs. For example, since 2010, a scientific competition called National Nano Competition has been held annually among students of different university levels. Providing special training to students to lead them towards applied research is one of the most important goals of these programs. To develop entrepreneurial skills and familiarity with the needs of the nanotechnology labor market, nanotechnology empowerment courses as Karno<sup>1</sup> have been held for graduate students of nanotechnology at various universities Since 2011. Since 2017, A competition called NanoStartup has helped capable and professional student teams that intend to offer their Minimum Viable Product (MVP). Nanostartup provides facilities for selected teams to develop their idea and connects the teams to other support programs, investors, or customers. From 2015, With the establishment of the Nano Education Foundation, National Nano Competition and NanoStartup will be held under the supervision of this institution.











## **Nanotechnology Publications**

From 2001 to the end of 2021, Iranian researchers have published nearly 93000 ISI-indexed papers, securing the world's eighth rank in this regard. This is while in 2001, Iran ranked 57th, having published only 9 papers a year (see figure 1 and table 1).

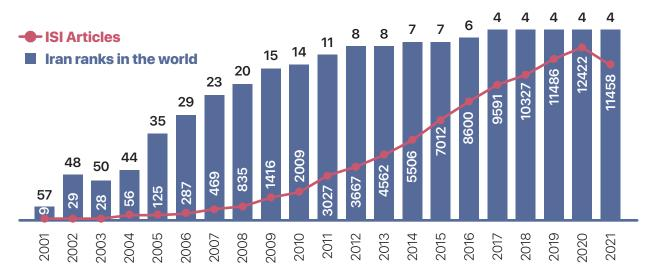


Figure 1. Iran's ISI-indexed nanotechnology articles (2001-2021)<sup>1</sup>

Rank	Country	Number	Rank	Country	Number
1	China	717253	11	Italy	65206
2	USA	383076	12	Spain	64986
3	India	158926	13	Canada	51907
4	Germany	139142	14	Taiwan	51607
5	Japan	137391	15	Australia	51469
6	South Korea	126715	16	Brazil	37633
7	France	93779	17	Poland	35192
8	Iran	92920	18	Singapore	33765
9	UK	81661	19	Saudi Arabia	33709
10	Russia	74168	20	Switzerland	29292



Also, the h-index determines both the quantity and quality of scientific research output. 20 leading countries in the h-index of nanotechnology articles from 2016 to the end of 2020 are shown below. Iran ranks 11th in the world.

1 China 338 11 Iran   2 USA 316 12 Switzerland   3 Australia 185 13 India   4 Singapore 182 14 France   5 Germany 180 15 Spain   6 South Korea 173 16 Italy   7 Japan 170 17 Netherlands	142		Rank	Number	Country	Rank
3 Australia 185 13 India   4 Singapore 182 14 France   5 Germany 180 15 Spain   6 South Korea 173 16 Italy		Iran	11	338	China	1
4 Singapore 182 14 France   5 Germany 180 15 Spain   6 South Korea 173 16 Italy	137	Switzerland	12	316	USA	2
5   Germany   180   —   15   Spain     6   South Korea   173   16   Italy	134	India	13	185	Australia	3
6 South Korea 173 16 Italy	132	France	14	182	Singapore	4
,	128	Spain	15	180	Germany	5
7 Japan 170 17 Netherlands	121	Italy	16	173	South Korea	6
	118	Netherlands	17	170	Japan	7
8 UK 169 18 Sweden	111	Sweden	18	169	UK	8
9 Saudi Arabia 167 19 Taiwan	111	Taiwan	19	167	Saudi Arabia	9



## **Nanotechnology Academic Scholars**

In Iran, more than 37000 experts at MSc and Ph.D. levels, as well as academic scholars, actively partake in nanotechnology research. Ph.D. courses have been organized in 24 universities, and 76 universities organize nanotechnology courses at the MSc level.

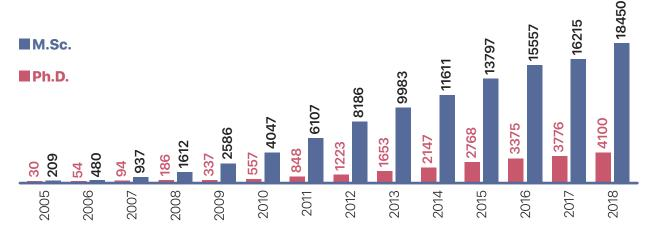


Figure 2. Number of nano university graduates in iran (2005-2018)



<sup>1.</sup> https://statnano.com/report/s132

Number of Iran's Nano-articles

92920

2000-2021

Share of Iran's Nano-articles of **Total Iran Articles** 

19.1%

2000-2021

Iran's Rank in Article per GDP Based on the Purchasing **Power Parity** 

2020

Iran's Global Rank in Publishing Nano-articles

2000-2021

Share of Iran's Nano-articles of **Total Nano-articles** 

4.2%

2000-2021

Number of Iran's International **Joint Nano-articles** 

20540

2000-2021

Iran's Rank in Nano-articles H-index

11

2016-2020

Average Annual **Growth Rate of** Iran's Nano-articles

**52%** 


2000-2021

Share of Iran's **International Joint** Nano-articles of total Iran Nano-articles

22%

2000-2021









## **Nanotechnology Patents**

Over the past 15 years, 307 patents in nanotechnology have been registered in USPTO and EPO, and other credible patent offices by Iranian inventors, which comprises about 30 percent of the registered patents by Iran in various fields of science and technology.

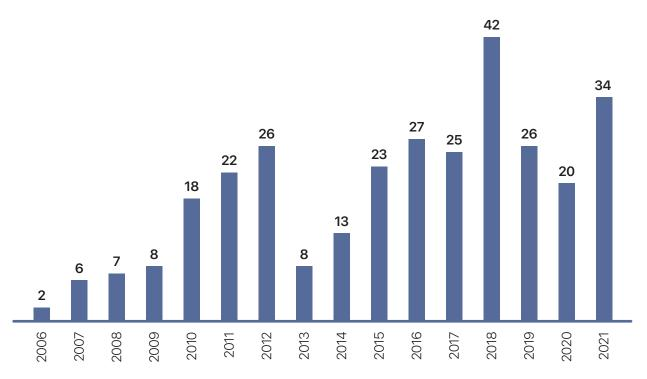
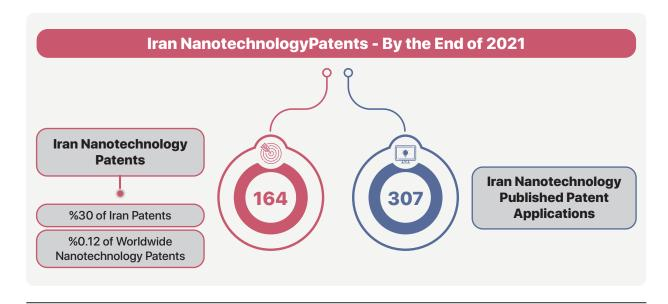


Figure 3. The number of Iran's nanotechnology published patents (2006-2021)<sup>1</sup>

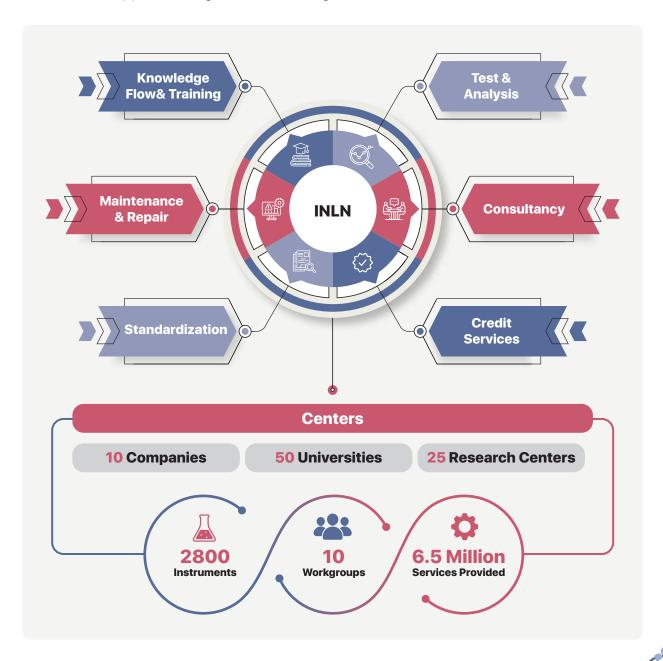


1. https://statnano.com/report/s102 | https://statnano.com/report/s103



## Nanotechnology Laboratory Network

Iran Nanotechnology Laboratory Network (INLN) was established in 2004 as a platform for providing nanotechnology laboratory services to researchers and better utilization of the existing labs. INLN provides its members with a unique opportunity to share their capabilities, experiences, and knowledge and provides funding opportunities for the renovation and standardization of facilities at member laboratories. Ten workgroups are currently active in TEM, SEM, X-ray, SPM, standard and calibration, chromatography, element analysis zones, particle size analysis, surface analysis, and thermal analysis. At present, 2800 nanotech-related instruments supplied through INLN are being utilized in 85 laboratories.





# **Nanotechnology Standards**

Iran Nanotechnology Standardization Committee was established in 2006, aiming to develop standards in the field of nanotechnology. The Committee is an active member of ISO's technical committee on nanotechnologies (ISO/TC229). Up to the end of 2021, this committee has developed 132 national nanotechnology standards. By the end of ,2021 9 international nanotechnology standards have been published in ISO/TC229 under the leadership of Iran.

Number	Title	Year
ISO/TR 11360	Nanotechnologies — Methodology for the classification and categorization of nanomaterials	2010
ISO/TS 16550	Nanotechnologies — Determination of silver nanoparticles potency by release of muramic acid from Staphylococcus aureus	2014
ISO/TS 18110	Nanotechnologies — Vocabularies for science, technology and innovation indicators	2015
ISO/TS 20787	Nanotechnologies — Aquatic toxicity assessment of manufactured nanomaterials in saltwater lakes using Artemia sp. Nauplii	2017
ISO/TS 21236-1	Nanotechnologies — Clay nanomaterials — Part 1: Specification of characteristics and measurement methods for layered clay nanomaterials	2019
ISO/TS 21237	Nanotechnologies — Air filter media containing polymeric nanofibres — Specification of characteristics and measurement methods	2020
ISO/TS 21975	Nanotechnologies — Polymeric nanocomposite films for food packaging with barrier properties — Specification of characteristics and measurement methods	2020
ISO/TS 23459	Nanotechnologies — Assessment of protein secondary structure during an interaction with nanomaterials using ultraviolet circular dichroism	2021
ISO/TS 23650	Nanotechnologies — Evaluation of the antimicrobial performance of textiles containing manufactured nanomaterials	2021



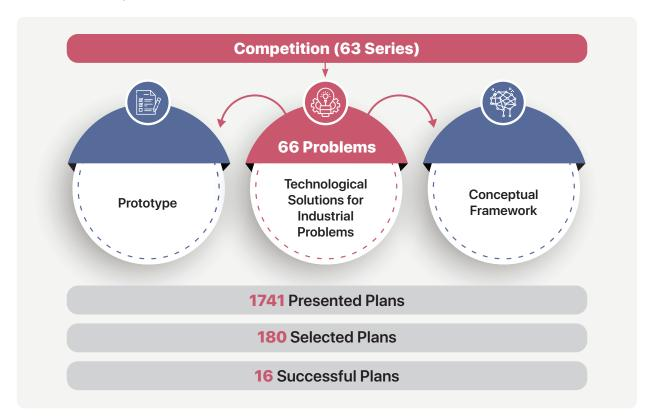






## **NanoChalenge**

NanoChalenge is a program that started in 2016 as a competition to provide technological solutions to industry problems and expand the scope of nano-related products and services. The participants are primarily students, independent researchers, and small-to-medium innovative companies.

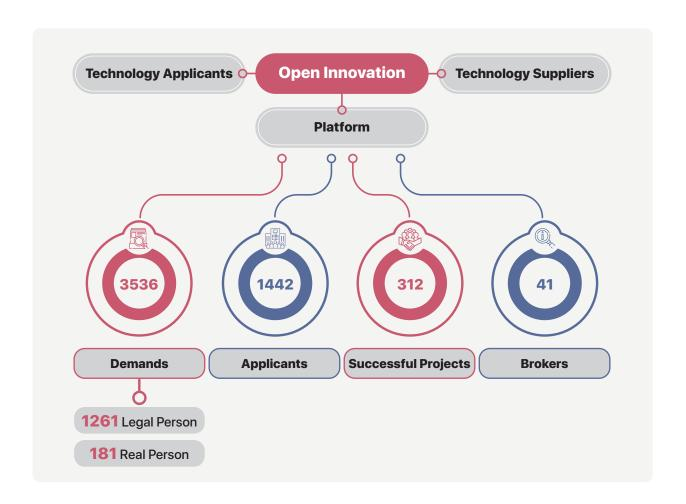






## **Nanotechnology Exchange Network**

The Nanotechnology Exchange Network was established in 2016 to fulfill the demands of industries through the application of nanotechnology solutions. Intermediate brokers have processed industrial needs in this network and facilitated technology cooperation contracts between technology suppliers and applicants. The network holds different training courses such as understanding the requirements of small businesses, monitoring the market, familiarizing with technology transfer contracts to improve brokers' abilities. The network has launched a system for registering and tracking industrial demands to facilitate the technology transfer processes. This network has also started to provide its services to other technology areas since 2020.







# **Nanoproducts**

Currently, there are 834 nanoproducts in different industrial sectors produced based on nanotechnologies developed in Iran. The rate of growth of nanoproducts is illustrated below.



Figure 4. The number of Iran nanoproducts (2008-2021)

INIC has released a list of Iranian Nanotechnology products and equipment in a two-volume book.



The following figure shows examples of such technologies already developed in Iran.

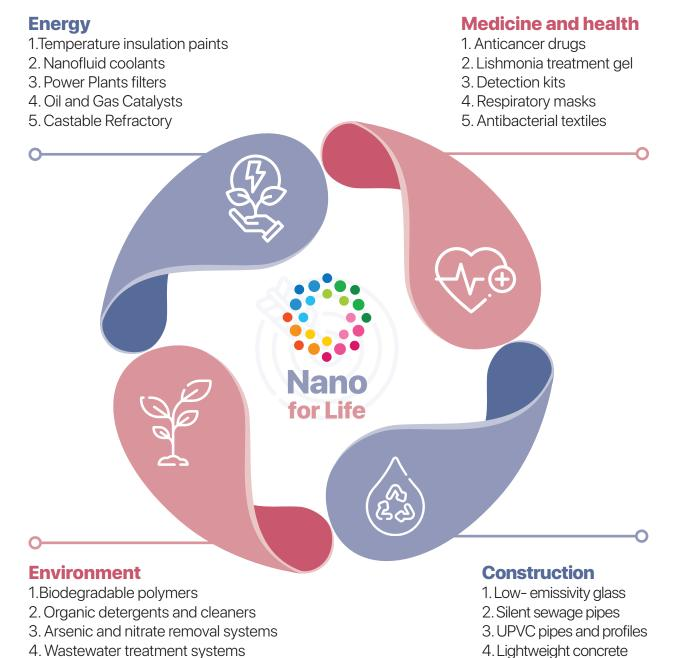



Figure 5. The role of Iranian nanotechnology in improving people's quality of life

5. Desalination systems







# **Nano Market Size**

As the following figure shows, the market size of Iran nanoproducts has been Increased annually in the past seven years.

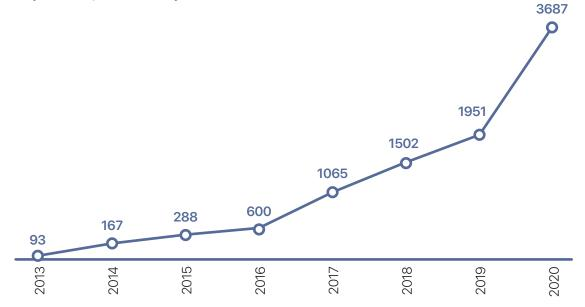


Figure 6. Iran nanoproducts market, PPP1 (Million \$) (2013-2020)



<sup>1. •</sup> Purchasing Power Parity: This metric compares different countries' currencies through a *basket of goods* approach.



<sup>•</sup> For PPP conversion factor, GDP (LCU per international \$) please visit: https://data.worldbank.org/indicator/PA.NUS.PPP?most\_recent\_value\_desc=true



## **Industrial Sectors of Nano Market**

The share of each industry from the country's nanotechnology products' market can be seen in the following figure. The construction industry ranks first, and the Gas, oil, and Petrochemical industry occupies second place in market share.

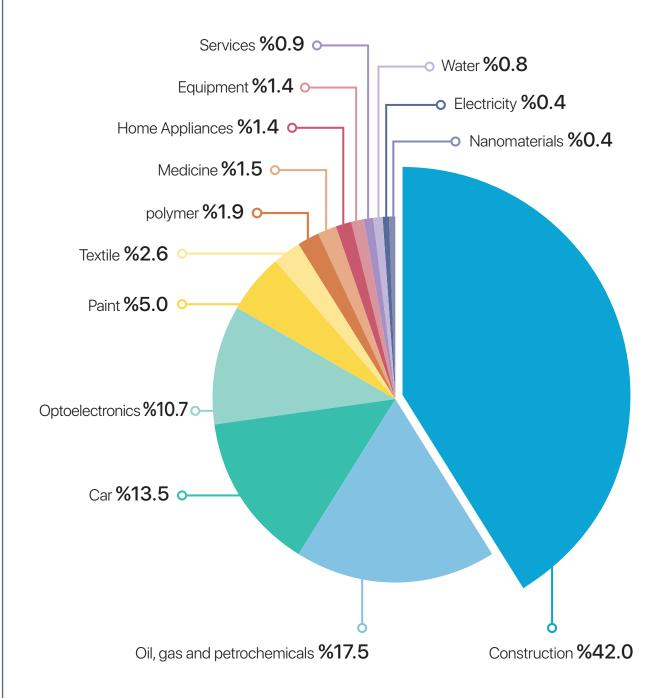




Figure 7. Share of industrial sectors in Iran nanoproducts market (2020)







Atomic Force Microscopy (AFM) Tip Manufactured by Iranian Nanotechnology Company with 9000x Magnification





Iran Nanotechnology Innovation Council (INIC)